

# An introduction to MPEG-TS

all you should know before using TSDuck

Version 9

## Topics

- MPEG transport streams
  - packets, sections, tables, PES, demux
- DVB SimulCrypt
  - architecture, synchronization, ECM, EMM, scrambling
- Standards
  - MPEG, DVB, others



## Transport streams

packets and packetization



#### Standard key terms

- Service / Program
  - DVB term : service
  - MPEG term : program
  - TV channel (video and / or audio)
  - data service (software download, application data)
- Transport stream
  - aka. « TS », « multiplex », « transponder »
  - continuous bitstream
  - modulated and transmitted using one given frequency
  - aggregate several services
- Signalization
  - set of data structures in a transport stream
  - describes the structure of transport streams and services



#### MPEG-2 transport stream

- Structure of MPEG-2 TS defined in ISO/IEC 13818-1
- One operator uses several TS
- TS = synchronous stream of 188-byte TS packets
  - 4-byte header
  - optional « adaptation field », a kind of extended header
  - payload, up to 184 bytes
- Multiplex of up to 8192 independent elementary streams (ES)
  - each ES is identified by a Packet Identifier (PID)
  - each TS packet belongs to a PID, 13-bit PID in packet header
  - smooth muxing is complex, demuxing is trivial
- Two types of ES content
  - PES, Packetized Elementary Stream : audio, video, subtitles, teletext
  - sections : data structures

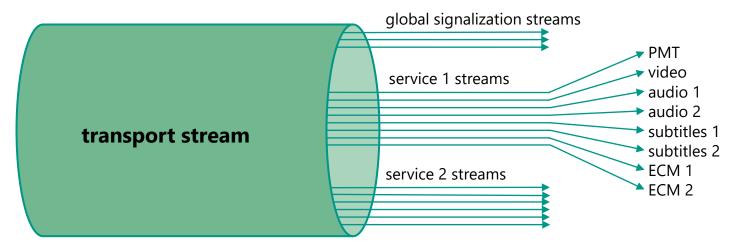


### Multiplex of elementary streams

• A transport stream is a multiplex of elementary streams

- elementary stream = sequence of TS packets with same PID value in header
- one set of elementary streams for global signalization describe the TS, the network, the operator, the services, the events, EMM's, etc.
- one set of elementary streams per service

a service is typically a TV channel





#### TS packet

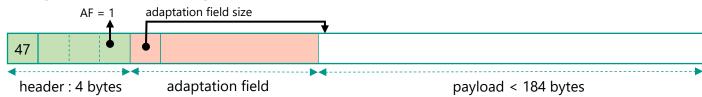
4-byte header includes :

- Sync byte = 0x47
- PID : 13 bits
- Continuity counter : 4 bits
- Payload Unit Start Indicator (PUSI) : 1 bit
- Transport scrambling control : 2 bits
- Adaptation field presence : 1 bit
- Payload presence : 1 bit
- More...

#### TS packet without adaptation field



#### TS packet with adaptation field



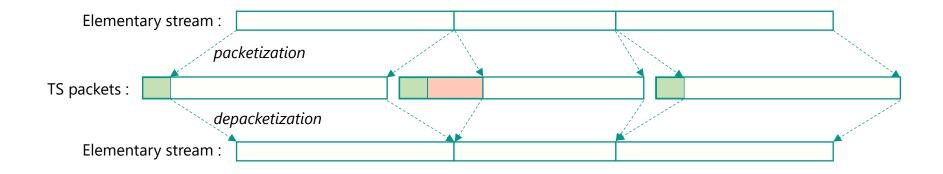
~~

Adaptation field may include :

- Program Clock Reference (PCR / OPCR)
- Private data
- Stuffing (for PES stream padding)
- More...

### Multiplexing and demultiplexing

- Elementary stream = concatenation of all payloads of all TS packets with same PID
- Elementary stream transport
  - packetization = cutting ES into packets payloads with same PID setting Payload Unit Start Indicator (PUSI) in TS header on « unit » boundary
  - multiplexing = mixing with packets from other PID's to build a complete TS
  - demultiplexing = extracting all packets with same PID from TS
  - depacketization = rebuilding ES from packets payloads with same PID using PUSI to resynchronize on « unit » boundary





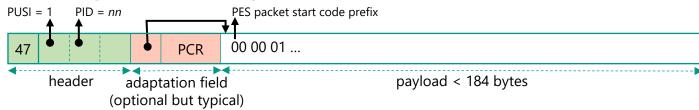
### Packetized Elementary Stream (PES)

- A stream of PES packets
  - up to 65536 bytes per PES packet
  - start of PES packet identified by PUSI bit in TS header
- PES packets can contain
  - video : MPEG-2 (H.262), AVC (H.264), HEVC (H.265), etc.
  - audio : MPEG-2 Layer 2, AAC, HE-AAC, AC-3, DTS, DTS-HD, etc.
  - DVB subtitles (text or bitmap)
  - teletext (deprecated but still used)
- One elementary stream contains one single type of content
  - video
  - audio for one language (with or without « audio description ») multi-channel audio (stereo, 5+1, etc.) within same PID
  - subtitles for one language (with or without « for hard of hearing »)
  - exception : one teletext stream is a multiplex of several text streams (« pages »)



#### **Typical PES packetization**

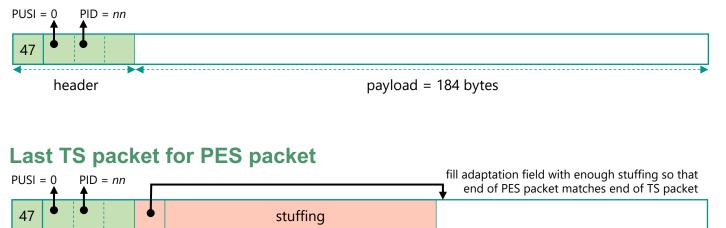
#### First TS packet for PES packet



#### As many intermediate TS packets as required for current PES packet

(multiplexed with TS packets from others PID's)

header



adaptation field

.....

payload < 184 bytes



#### PES streams robustness

• TS packet loss is tolerated in audio and video streams

- video « macro-block » effect
- audio « glitch » effect
- quality of recovery based on decoder implementation
- TS packet loss detection based on *continuity\_counter* 
  - 4-bit field in TS packet header
  - cannot detect loss of an exact multiple of 16 TS packets
  - resynchronization on next TS packet with PUSI
- But video / audio decoders can resynchronize within PES packet
  - video / audio bitstream formats usually contain synchronization patterns
  - example : NAL unit boundary in AVC encoding



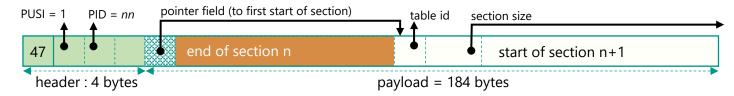
#### Sections streams

- Contain data structures named « tables »
- A table is split into one or more « sections »
  - section = smallest data unit, up to 4096 bytes
  - standard header and type-specific payload
  - table type identified by *table\_id* in header
  - two types of section syntax : « short » and « long » based on 1 bit in header
- Each type of table defines its own syntax
  - use long or short sections
  - payload bitstream syntax
- Descriptor
  - standard substructure with standard header and type-specific payload
  - most tables use generic « lists of descriptors »



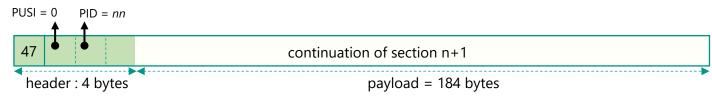
### Typical section packetization

#### TS packet containing the start of section n+1

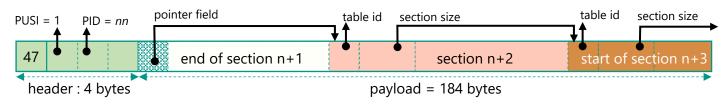


#### As many intermediate TS packets as required for section n+1

(multiplexed with TS packets from others PID's)



#### Last TS packet for section n+1, start of next section





### Tables with short section

- One section per table
  - section and table are equivalent
- Each table brings new information
  - CAS EMM / ECM
  - date and time information (TDT / TOT)
- No standard integrity check
  - except section length in section header
  - some table-specific mechanisms cryptographic integrity in EMM / ECM CRC32 in TOT



## Tables with long sections

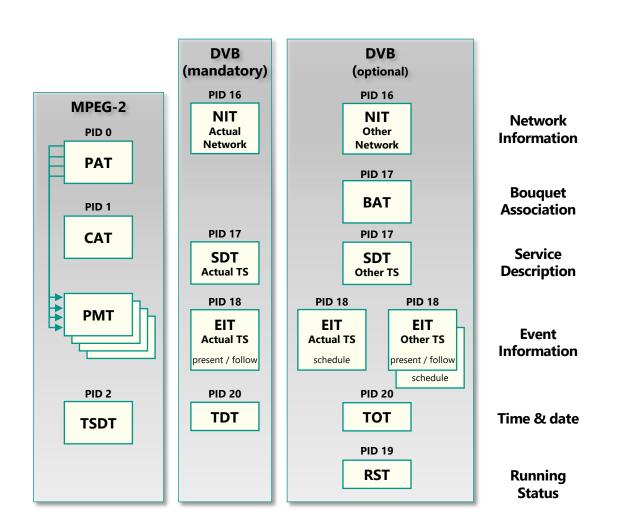
- Up to 256 sections per table
  - need to receive all sections to rebuild the complete table
- Same table repeatedly cycled
- Content change notification
  - version number in long section header
  - each table is repeatedly broadcast with same version number
  - version number changes when table content changes
  - STB software sets demux filters to be notified of new tables only
- Integrity check
  - CRC32 in each section
  - section rejected in case of corruption, can be detected at demux level
  - resynchronization on next TS packet with PUSI



### Signalization: PSI / SI

- PSI : Program Specific Info.
  - MPEG-defined
  - ISO / IEC 13818-1
  - TS structure: PAT, PMT
  - CA : CAT
- SI : Service Information
  - DVB-defined
  - ETSI EN 300 468
  - private sections in MPEG terms

Extracted from DVB standard ETSI EN 300 468





#### **MPEG-defined PSI**

- PAT : Program Association Table
  - repeated in PID 0
  - list of « services » in the TS, ie. TV channels or data channels
  - service id and PMT PID
- PMT : Program Map Table
  - technical description of one service
  - list of elementary streams in the service
    - PID, type (audio, video, etc.), additional info using a list of descriptors
  - list of ECM streams for this service
- CAT : Conditional Access Table
  - repeated in PID 1
  - list of EMM streams on this TS
  - CAT not present when no EMM on TS



## DVB-defined SI (1/2)

- SDT : Service Description Table
  - editorial description of the services in a TS
  - either in « actual » TS or « other » TS
  - service names and ancillary services
- BAT : Bouquet Association Table
  - commercial operator description and services
  - several commercial operators may sell the same services
- NIT : Network Information Table
  - technical description of a network
  - either « actual » network or « other » network
  - list of TS in this network
    - usually with frequency and tuning parameters used for fast network scanning
  - list of services in each TS service ids and « logical channel number »



## DVB-defined SI (2/2)

- EIT : Event Information Table
  - editorial description of events
  - either in « actual » TS or « other » TS
  - EIT « present / following »

short description of current and next event on each service used to display information banner on screen

• EIT « schedule »

long description of all events in the forthcoming days used to display the EPG optional, depends on operator's good will and bandwidth availability complete 7-day EPG for a large operator uses several Mb/s sparse EIT schedule sections, rarely complete tables

- TDT / TOT : Time and Date Table / Time Offset Table
  - current date and time, UTC (TDT) and local offset by region (TOT)
  - used to synchronize STB system time
  - typically one table every 10 to 30 seconds only



# DVB SimulCrypt

one network, several conditional access systems



#### Standard key terms

- CAS : Conditional Access System
- CW : Control Word
  - content encryption key for video & audio
- EMM : Entitlement Management Message
  - CAS-specific message to manage rights, smartcards, subscribers
  - sent to some identified set of subscribers, possibly only one
- ECM : Entitlement Control Message
  - CAS-specific message to control a scrambled service
  - sent to everyone willing to watch the service



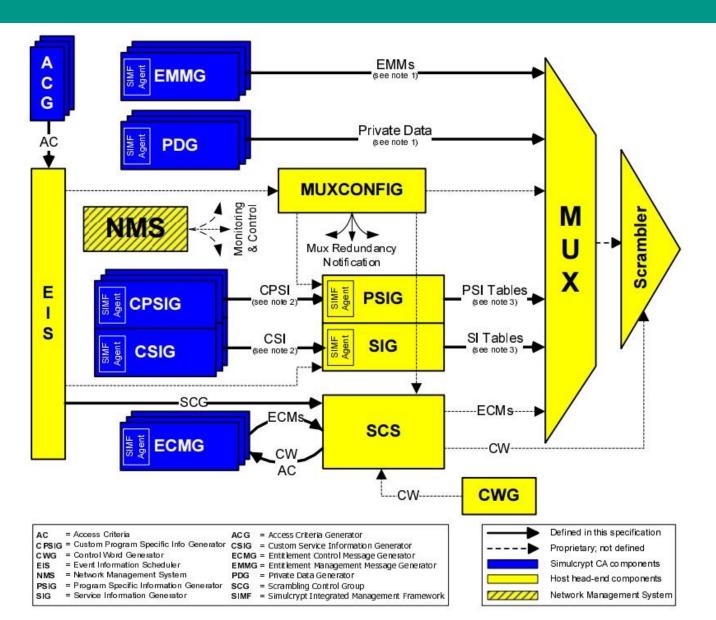
## DVB SimulCrypt

- Enforce coexistence of multiple CAS to protect the same content
  - DVB-defined standard
- Use-cases
  - one broadcast operator, multiple commercial operators
  - transition between CAS generations
- Broadcast
  - very simple architecture
  - common scrambling
  - multiple EMM and ECM streams with standard signalization
- Head-end
  - complex architecture
  - multiple CAS equipment
  - common synchronization



#### DVB SimulCrypt head-end diagram

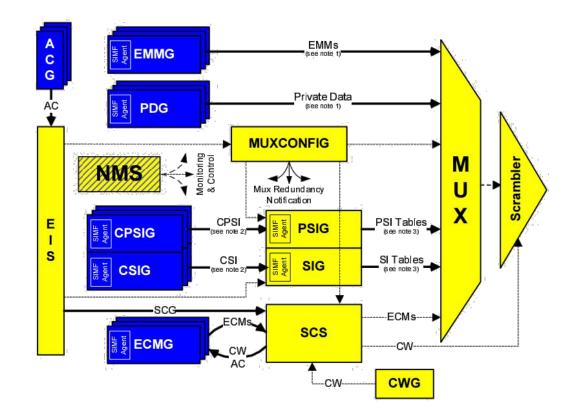
Extracted from DVB standard ETSI TS 103 197





### DVB SimulCrypt head-end

- Interface between two worlds
  - one « MUX system » vendor yellow components
  - multiple CAS vendors
     blue components
- DVB SimulCrypt protocols
  - specified between components of distinct worlds
  - protocols within the same world are not specified proprietary, vendor specific
  - consistent nested tag-length-value (TLV) structures using logical « channels » and « streams » except ACG ⇔ EIS protocol (XML protocol)
  - EIS ⇔ SCS protocol is specified so that EIS and SCS may in fact come from distinct vendors
- TSDuck plugins
  - *scrambler* interacts with any standard ECMG
  - datainject interacts with any standard EMMG or PDG





#### **EMM** signalization

- Using CA\_descriptor in the CAT of the TS
  - standard part of CA\_descriptor: CA system id, EMM PID CA\_system\_id are allocated by DVB http://www.dvbservices.com/identifiers/ca\_system\_id
  - private part of CA\_descriptor: CAS-specific used by the CA software in the STB
- Number of EMM streams is CAS-specific
  - for instance, one EMM stream may contain all EMM's for one operator
    - one EMM type (e.g. individual, group, global)
    - or any other configuration
    - when they exist, operator id and EMM types are CAS-specific concepts they are usually identified in the private part of the CA\_descriptor



### ECM broadcast

- An ECM usually transports a CW pair and access criteria
  - specific to one or more audio or video streams
  - specific to one CAS
- Each service (i.e. channel) has dedicated ECM streams
  - per scrambling group
  - per CAS

base mechanism for DVB SimulCrypt

- Scrambling group
  - a set of audio or video elementary streams scrambled with the same CW
  - subtitles are usually not scrambled in practice (but could be in theory)
  - usually, all audio/video streams of a service are in the same scrambling group
  - in rare cases, audio and video streams are scrambled with distinct CW



## **ECM** signalization

- Using CA\_descriptor in the PMT of the service
  - standard part of CA\_descriptor : CA system id, ECM PID same as EMM signalization
  - private part of CA\_descriptor: CAS-specific used by the CA software in the STB
     CA\_descriptor private part is usually different in CAT (EMM) and PMT (ECM) sample content : operator id, public subset of access criteria
- Two possible positions for CA\_descriptors in PMT
  - at program level
    - only if one single scrambling group
  - at stream level
    - mandatory if different ES use different CW
    - take precedence over program level if both are used for same CA\_system\_id



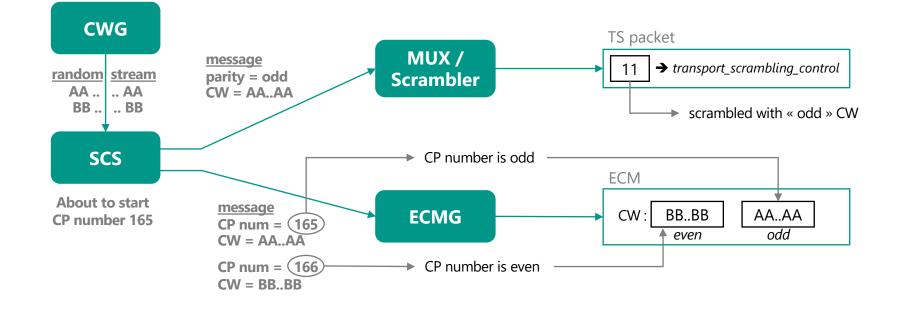
## Scrambling synchronization : principles

- During one crypto-period (CP) number N
  - typically 10 seconds
  - scrambling using same  $CW_N$
- ECM<sub>N</sub> carries  $CW_N$  and  $CW_{N+1}$ 
  - initial ECM broadcast delayed from start of CP (CAS specific)
  - ECM<sub>N</sub> is repeated several times during CP<sub>N</sub> (typically 10 ECM/s)
  - if first  $ECM_{N+1}$  is missed, the descrambler already knows  $CW_{N+1}$  anyway
- The CA software configures the descrambler with both  $CW_N$  and  $CW_{N+1}$ 
  - either N or N+1 is « even », the other one is « odd »
- TS packet header contains 2-bit *transport\_scrambling\_control* 
  - used by the descrambler to select the appropriate CW
    - 00 : clear, do not descramble (MPEG-defined: ISO 13818-1)
    - 10 : use even CW (DVB-defined: ETR 289)
    - 11 : use odd CW (DVB-defined: ETR 289)
- Implemented in TSDuck plugin *scrambler*



#### Scrambling synchronization : head-end view

- Based on crypto-period (CP) number
  - CP numbers are sequentially allocated by SCS
  - the full CP number stays on head-end
  - its parity is used in TS packets and ECM's





#### Scrambling synchronization : head-end timeline

#### • Crypto-periods timeline

	≈ 10 seconds		
Current CP number	165	166	167
$SCS\toMUX$	odd – AAAA	even – BBBB	odd – CCCC
$SCS \rightarrow ECMG$	165 – AAAA 166 – BBBB	166 – BBBB 167 – CCCC	167 – CCCC 168 – DDDD
TS packet (t.s.c.)	11	10	11
Scrambling CW	AAAA	BBBB	CCCC
ECM (CW pair)	BBBB AAAA even odd	BBBB CCCC even odd	DDDD CCCC even odd

time

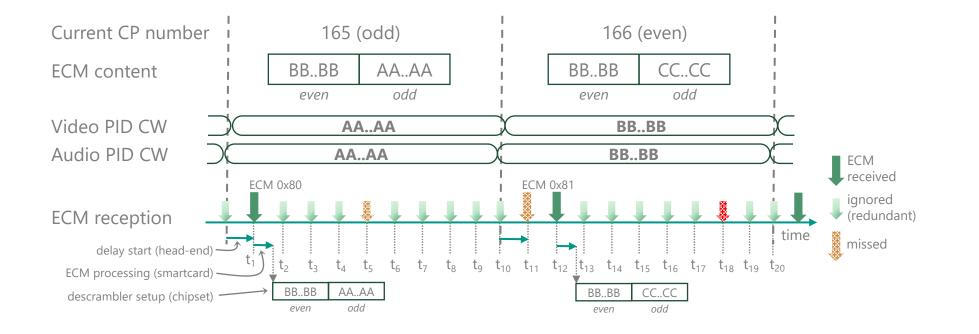


30

#### Scrambling synchronization : receiver timeline

#### Loose synchronization

- ECM's may be missed
- CW transition is blurry (video & audio PID's)
- No explicit synchronization between ECM's and video/audio crypto-periods





31

## TS vs. PES scrambling

- ISO 13818-1 defines two possible levels of scrambling
  - TS level
    - each TS packet is scrambled individually
    - clear TS header and adaptation field, scrambled TS payload
  - PES level
    - each demuxed PES packet is scrambled individually
    - TS packet header marked as clear
    - PES packet header contains similar 2-bit PES\_scrambling\_control
    - clear PES header, scrambled PES payload
- In practice, only TS-level scrambling is used
  - PES-level scrambling is technically much more difficult scrambling is performed on multiplexed TS
     ETR 289 specifies sub-scrambling of 184-byte super-blocks
     PES packet boundaries not aligned on crypto-period boundaries
  - PES-level scrambling is never used in practice



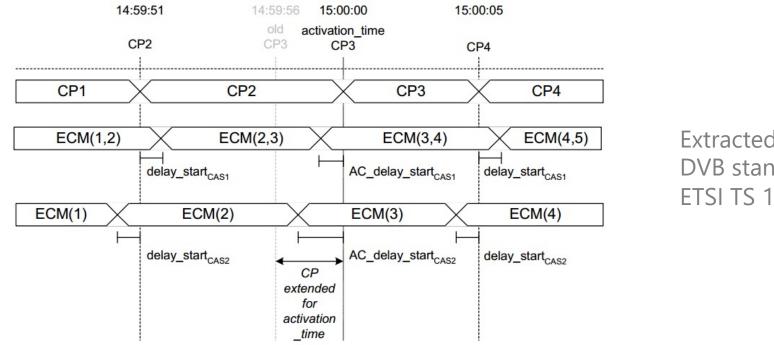
#### EMM & ECM tables

- CA-private in DVB-defined range
  - ETSI ETR 289 defines the range of private CA table ids
    - 0x80 0x81 : ECM
    - 0x82 0x8F : « CA private »
  - defined as « short sections »
    - no versioning
    - each section is an independent new table
- Typical usage
  - 0x80 and 0x81 alternating with crypto periods
    - ECM table id change used as trigger by CA software to submit ECM to smartcard or TEE ECM table id and CP number do <u>not</u> necessarily have the same parity
  - 0x82 0x8F used for EMM's
    - CAS-specific
    - typically one table id for each EMM type, easier to filter in STB



#### Access criteria transition

- Use case : restricted event or pay-per-view event transition
- Scenario :
  - the ECMG of each CAS had sent its own timing requirements to SCS
  - SCS synchronizes the generation of the ECM from each CAS

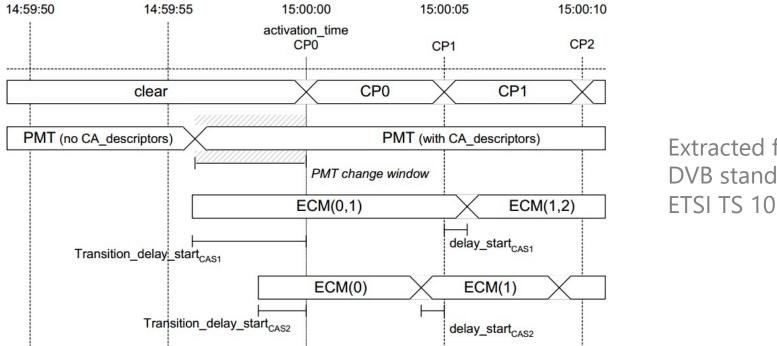


Extracted from **DVB** standard ETSI TS 103 197



#### **Clear-to-scramble transition**

- Use case : Pay-TV channel with public periods in the clear
- Scenario :
  - the ECMG of each CAS had sent its own timing requirements to SCS
  - SCS synchronizes the generation of the ECM from each CAS



Extracted from DVB standard ETSI TS 103 197



#### DVB CSA-2

- DVB Common Scrambling Algorithm
  - DVB proprietary algorithm
  - supposed to be « secret »
  - fully described in Wikipedia
  - open-source implementations online (*libdvbcsa*)
- Algorithm
  - 64-bit key (also known as « Control Words » or CW)
  - first pass : block cipher in reverse-CBC mode
    - use CW as key
    - block size : 64 bits
    - residue ignored
  - second pass : stream cipher
    - use CW as key and first block as seed (last processed block from reverse-CBC) residue included
  - short payloads (1 to 7 bytes) are not encrypted even if *transport\_scrambling\_control* is non-zero



#### **DVB CSA-2 entropy reduction**

- Entering the twilight zone....
- 64-bit key
  - some national regulations from the 90's prohibited 64-bit entropy
  - entropy was artificially reduced to 48 bits
    - $cw[3] = (cw[0] + cw[1] + cw[2]) \mod 256$
    - $cw[7] = (cw[4] + cw[5] + cw[6]) \mod 256$
  - entropy reduction is no longer required but still often applied
- Operational issues
  - hardware scramblers and descramblers use plain 64-bit keys
  - CWG internally generates 64 random bits
  - where is the entropy reduction applied ?

     common chain : CWG? SCS?
     scrambling chain : MUX? scrambler?
     descrambling chain : ECMG? smartcard? CA software in STB? descrambler?
     who knows if entropy reduction must be applied anyway?





# Standards

our essential references



#### Essential standards

#### MPEG

- ISO 13818-1, MPEG-2 system layer (TS, packetization, PSI) transport stream → broadcast, blu-ray discs program stream → DVD
- DVB / ETSI (Europe and more)
  - EN 300 468, DVB service information specifications (signalization)
  - TS 103 197, DVB simulcrypt head-end (CAS head-end)
- ATSC (USA), ISDB (Japan, Brazil)
  - equivalent features as defined in DVB

39



## Obtaining standards documents

#### ISO

https://www.iso.org/standards.html must be purchased

#### • DVB

http://www.etsi.org/standards direct search : http://www.etsi.org/standards-search allocated identifiers : http://www.dvbservices.com/identifiers/

#### • ITU

```
http://www.itu.int/ITU-T/recommendations/
H.xxx series : http://www.itu.int/rec/T-REC-H/
```

#### • IETF

https://tools.ietf.org/

#### • NIST

http://csrc.nist.gov/publications/



40

#### Audio and video standards and nicknames

Origin	Туре	ISO / IEC	ITU-T	Nicknames
MPEG-1	Video	11172-2	H.261	MPEG-1 video
MPEG-1	Audio	11172-3		MPEG audio layer 1
MPEG-2	Video	13818-2	H.262	MPEG-2 video
MPEG-2	Audio	13818-3		Layer 2: MPEG audio layer 2 Layer 3: MP3
MPEG-2	Audio	13818-7		AAC (Advanced Audio Coding)
Dolby Digital	Audio			AC-3 (Audio Coding 3)
MPEG-4	Video	14496-2	H.263	DivX, Xvid (codecs)
MPEG-4	Audio	14496-3		HE-AAC, EAAC (High Efficiency, Enhanced AAC)
MPEG-4	Video	14496-10	H.264	AVC (Advanced Video Coding)
MPEG-H	Video	23008-2	H.265	HEVC (High Efficiency Video Coding)
Dolby Digital	Audio			AC-4
MPEG-I	Video	23090-3	H.266	VVC (Versatile Video Coding)





# Thank you

Any question?